## LAURENT 01



The Laurent Collection distills the milk globe to its essential relationship between circle and sphere. A series of thin forms compliment the Laurent globes—forms that carve through space, moving between line, surface, and volume. These forms combine in endless patterns, making it possible for an installation of Laurent lamps to inhabit any space with subtlety and quiet strength.

TYPE	Suspension				
CONSTRUCTION	Polished brass, powder coated aluminium or nickel plated steel frame Handblown opaline glass globe Powder coated aluminium or brass hardware Polyester cord				
SPECIFICATIONS	Source: LED lamp provided (G9 base) Power consumption: 2x 4.5W Lumen output: 638Im				
	Colour temperature: 2700K included * 3000K available upon request Colour rendering index: ≥ 90 CRI standard Expected lifetime: ≥ 25 000h				
CONTROL	Refer to our recommended list of dimmer models				
CORD LENGTH	84" / 213 cm (minimum 30" / 76 cm for angled wires				
WEIGHT	Parrallel- brass/nickel plated: 10.5 lb / 4.8 kg aluminium: 7.8 lb / 3.5 kg Angled- brass/nickel plated: 9.8 lb / 4.4 kg aluminium: 7 lb / 3.2 kg				
CERTIFICATIONS	® LK C€ voets ⊗ 1P20				
WARRANTY	2 years				

## **NOTES**

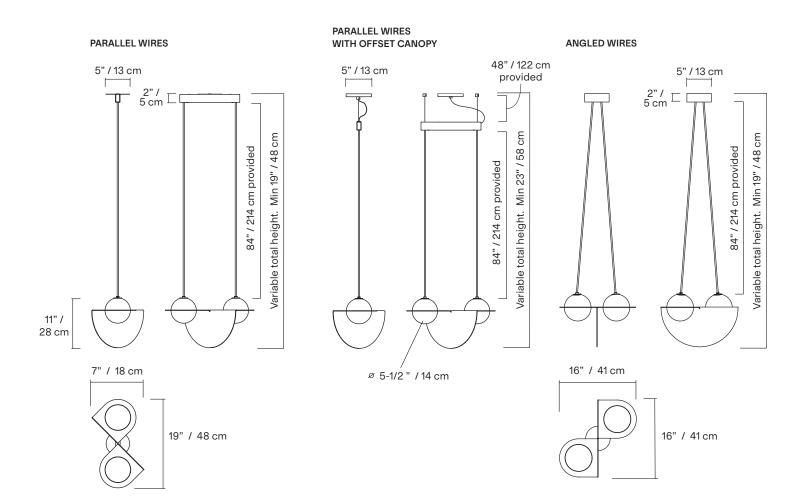
• Luminaire total height (ceiling to lowest point of luminaire)

Min - parallel or angled: 19" / 48 cm offset: 23" / 58 cm

Max - parallel or angled: 97" / 246 cm (84" / 214 cm cord provided)

offset: 145" / 368 cm (84"/ 214 cm cords + 48" / 122 cm aircraft cables provided)

- \*For any height outside these parameters, contact Lambert & Fils
- · Luminaire height is adjustable on site
- · Only luminaires with parallel cords and offset connections are available for slanted ceiling-45° or less, contact Lambert & Fils
- · Dimensions are approximate and may vary slightly

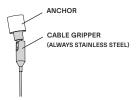


## BR BK Textured Textured Black Blue Beige Bu Textured Burgundy CH WH Nickel Textured White

## MOUTING TYPE AW angled wires PWCM parallel wires parallel wires -ceiling mount ceiling disc anchors offset canopy mounting type

## **ANCHORS**

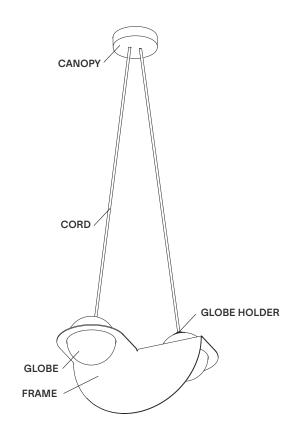
Swivel option available for slanted ceilings (45 ° max angle). With offset canopy mounting type only.



## **NOTES**

- Must be installed by an electrician
- Not protected against liquids (refer to IP20)
- Ceiling anchors not meant for slanted ceilings (available upon request)
- Additional charges for modifications or for special orders
- Please refer to maintenance sheet on website for cleaning instructions

## LAMP ANATOMY



		Example	Fill with your selection
COLLECTION	LAURENT LRT	LRT	LRT
MODEL	01	01	01
MOUNTING TYPE	AW Angled wires PWOS Parallel wires (offset canopy) PWCM Parallel wires (ceiling mount)	AW	
FRAME	BK Textured Black BE Textured Blue BG Textured Beige BR Brass BU Textured Burgundy CH Nickel plated	вк	
CORD	BK Black BE Blue BG Beige BR Brass BU Burgundy WH White	вк	
CANOPY	BK Textured Black BE Textured Blue BG Textured Beige BU Textured Burgundy WH Textured White	вк	
MOUNTING TYPE FINISH* TO CHOOSE ONLY WITH PARALLEL WIRES.	BK Textured Black BE Textured Blue BG Textured Beige BU Textured Burgundy WH Textured White	вк	
FULL SKU		LRT01AWOSBKBKBK	(BK
		NOTES	

<sup>\*</sup>Custom colour available upon request. Material library on website.

## DIMMER LIST COMPATIBILITY FOR G9 LED BULBS - 120V

The dimming technology offering the best results is ELV (electronic low voltage) dimmers with reverse phase or trailing edge control.

DIMMER BRAND	MODEL	MAX LEVEL	MIN LEVEL	DIMMING PROTOCOL
LUTRON - MAESTRO	MAELV-600	100%	0%	Phase Cut
LUTRON - SKYLARK	SELV-300P	100%	0%	Phase Cut
LUTRON - SKYLARK	SELV-300P	100%	0%	Phase Cut
LUTRON - SKYLARK	CTELV-303P	100%	0%	Phase Cut
LUTRON - DIVA	DVELV-300P	100%	0%	Phase Cut
LEGRAND - ADORNE	TRUE UNIVERSAL	100%	30%	Phase Cut

## **DIMMER LIST COMPATIBILITY FOR G9 LED BULBS - 230V**

Phase cut dimming (leading edge or trailing edge\*\*)

DIMMER BRAND	MODEL	MAX LEVEL	MIN LEVEL	DIMMING PROTOCOL
VARILIGHT	V-PRO	100%	2%	Phase Cut
LEGRAND - NILOÉ	3 996 35	87%	15%	Phase Cut
NIKO	310-0280X	94%	5%	Phase Cut
NIKO	310-0190X	100%	1%	Phase Cut

<sup>\*</sup>Other dimmers can yield good results and we recommend conducting your own test before final installation.

Some dimmers require a minimum load, check specifications.

 ${}^{\star} Other\ dimmers\ that\ specify\ LED\ lamp\ compatibility\ may\ operate\ without\ issue.$ 

We recommend conducting your own test before final installation.

\*\*Leading edge is also known as TRIAC or Forward Phase.

Trailing edge is also known as ELV or Reverse Phase.

## LAURENT 09



The Laurent Collection distills the milk globe to its essential relationship between circle and sphere. A series of thin forms compliment the Laurent globes—forms that carve through space, moving between line, surface, and volume. These forms combine in endless patterns, making it possible for an installation of Laurent lamps to inhabit any space with subtlety and quiet strength.

ТҮРЕ	Suspension			
CONSTRUCTION	Polished brass, powder coated aluminium or nickel plated steel frame Handblown opaline glass globe Powder coated aluminium or brass hardware Polyester cord			
SPECIFICATIONS	Source: LED lamp provided (G9 base) Power consumption: 2x 4.5W Lumen output: 638Im			
	Colour temperature: 2700K included * 3000K available upon request Colour rendering index: ≥ 90 CRI standard Expected lifetime: ≥ 25 000h			
CONTROL	Refer to our recommended list of dimmer models			
CORD LENGTH	84" / 213 cm (minimum 30" / 76 cm for angled wires)			
WEIGHT	Parrallel- brass/nickel plated: 10.2 lb / 4.6 kg aluminium: 7.6 lb / 3.4 kg Angled- brass/nickel plated: 9.3 lb / 4.2 kg aluminium: 6.9 lb / 3.1 kg			
CERTIFICATIONS	® LK C€ voets △ IP20			
WARRANTY	2 years			

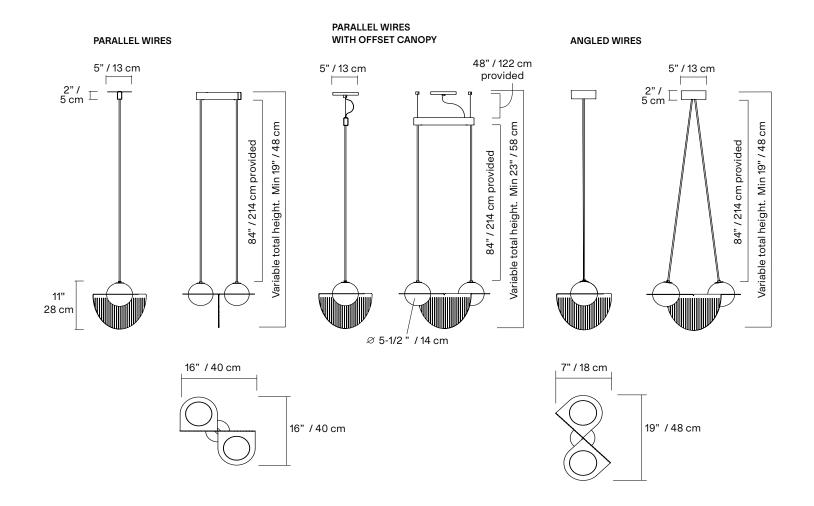
## **NOTES**

• Luminaire total height (ceiling to lowest point of luminaire)

Min - parallel or angled: 19" / 48 cm offset: 23" / 58 cm

Max - parallel or angled: 97" / 246 cm (84" / 214 cm cord provided) offset: 145" / 368 cm (84"/ 214 cm cords + 48" / 122 cm aircraft cables provided)

- \*For any height outside these parameters, contact Lambert & Fils
- · Luminaire height is adjustable on site
- · Only luminaires with parallel cords and offset connections are available for slanted ceiling-45° or less, contact Lambert & Fils
- · Dimensions are approximate and may vary slightly

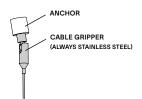


# FINISH BR BK BE BG BU Textured Blue Textured Beige Burgundy CH WH Nickel Textured White

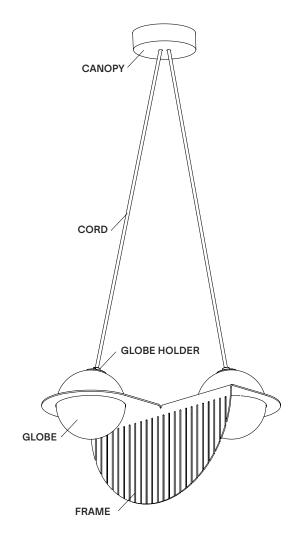
## AW PWCM PWOS parallel wires parallel wires -ceiling mount -offset canopy ceiling disc anchors offset canopy mounting type

## **ANCHORS**

Swivel option available for slanted ceilings (45  $^{\circ}$  max angle). With offset canopy mounting type only.



## LAMP ANATOMY



## NOTES

- Must be installed by an electrician
- Not protected against liquids (refer to IP20)
- Ceiling anchors not meant for slanted ceilings (available upon request)
- Additional charges for modifications or for special orders
- Please refer to maintenance sheet on website for cleaning instructions

		Example	Fill with your selection
COLLECTION	LAURENT LRT	LRT	LRT
MODEL	09	09	09
MOUNTING TYPE	AW Angled wires PWOS Parallel wires (offset canopy) PWCM Parallel wires (ceiling mount)	AW	
FRAME	BK Textured Black BE Textured Blue BG Textured Beige BR Brass BU Textured Burgundy CH Nickel plated	вк	
CORD	BK Black BE Blue BG Beige BR Brass BU Burgundy WH White	вк	
CANOPY	BK Textured Black BE Textured Blue BG Textured Beige BU Textured Burgundy WH Textured White	вк	
MOUNTING TYPE FINISH* TO CHOOSE ONLY WITH PARALLEL WIRES.	BK Textured Black BE Textured Blue BG Textured Beige BU Textured Burgundy WH Textured White	вк	
FULL SKU		LRT09AWOSBKBKBKBK	
		NOTES	

\*Custom colour available upon request. Material library on website.

## DIMMER LIST COMPATIBILITY FOR G9 LED BULBS - 120V

The dimming technology offering the best results is ELV (electronic low voltage) dimmers with reverse phase or trailing edge control.

DIMMER BRAND	MODEL	MAX LEVEL	MIN LEVEL	DIMMING PROTOCOL
LUTRON - MAESTRO	MAELV-600	100%	0%	Phase Cut
LUTRON - SKYLARK	SELV-300P	100%	0%	Phase Cut
LUTRON - SKYLARK	SELV-300P	100%	0%	Phase Cut
LUTRON - SKYLARK	CTELV-303P	100%	0%	Phase Cut
LUTRON - DIVA	DVELV-300P	100%	0%	Phase Cut
LEGRAND - ADORNE	TRUE UNIVERSAL	100%	30%	Phase Cut

## **DIMMER LIST COMPATIBILITY FOR G9 LED BULBS - 230V**

Phase cut dimming (leading edge or trailing edge\*\*)

DIMMER BRAND	MODEL	MAX LEVEL	MIN LEVEL	DIMMING PROTOCOL
VARILIGHT	V-PRO	100%	2%	Phase Cut
LEGRAND - NILOÉ	3 996 35	87%	15%	Phase Cut
NIKO	310-0280X	94%	5%	Phase Cut
NIKO	310-0190X	100%	1%	Phase Cut

<sup>\*</sup>Other dimmers can yield good results and we recommend conducting your own test before final installation.

Some dimmers require a minimum load, check specifications.

 ${}^{\star} Other\ dimmers\ that\ specify\ LED\ lamp\ compatibility\ may\ operate\ without\ issue.$ 

We recommend conducting your own test before final installation.

\*\*Leading edge is also known as TRIAC or Forward Phase.

Trailing edge is also known as ELV or Reverse Phase.